



This Addendum must be signed and either emailed to pwitcher@mce.us.com or faxed back to the office of McClelland Consulting Engineers, Inc. at (501) 371-9932 to acknowledge receipt 24 hours prior to the bid opening.

Signature:		
Company:		
ADDENDU	M NO. 1	DATE: MAY 15, 2024
RE: CIT	Y OF CORNING, ARKANSAS – CONSTRUCT HELIF	PAD – 24-5724
FROM:	McClelland Consulting Engineers, Inc. 7302 Kanis Road Little Rock, Arkansas 72204 Phone: 501/371-0272	

This Addendum forms a part of the Contract Documents and modifies the original Bidding Documents dated **May 3**, **2024** as noted below. Acknowledge receipt of the Addendum in the space provided on the Bid Form. Failure to do so may subject the Bidder to disqualification.

This Addendum consists of 2 page(s).

PLANS

TO:

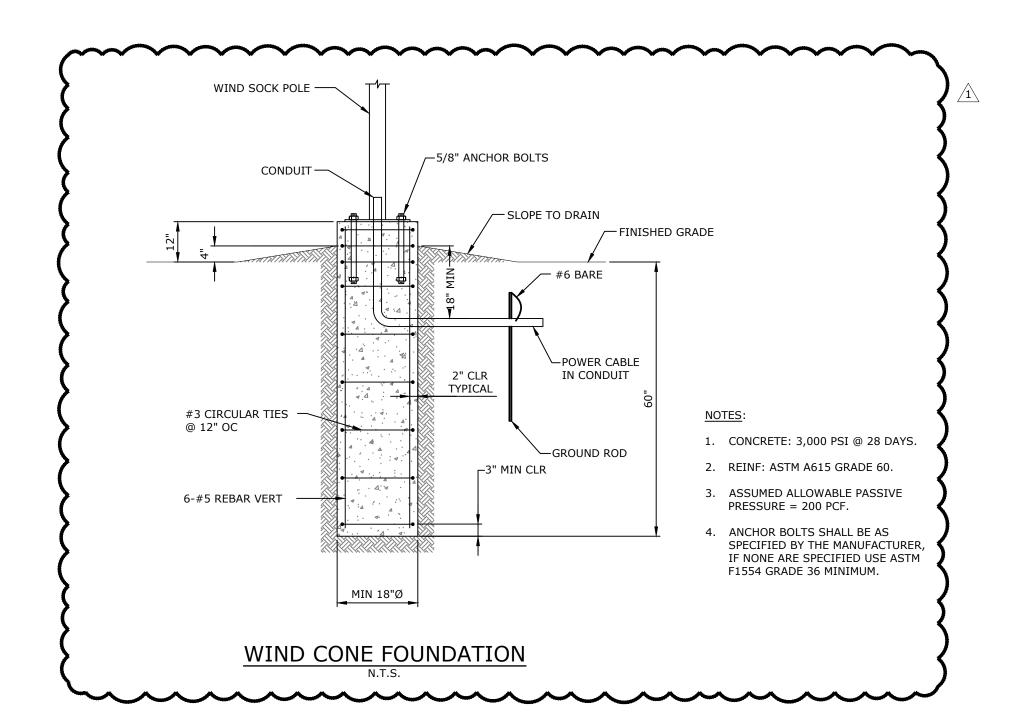
1. Sheet 12 - MISCELLANEOUS DETAILS III.

PROSPECTIVE BIDDERS:

 Replace Sheet 12 MISCELLANEOUS DETAILS III with attached revised Sheet 12 MISCELLANEOUS DETAILS. Sheet includes updated wind cone foundation detail to no longer include box and L-830 transformer.

END OF ADDENDUM





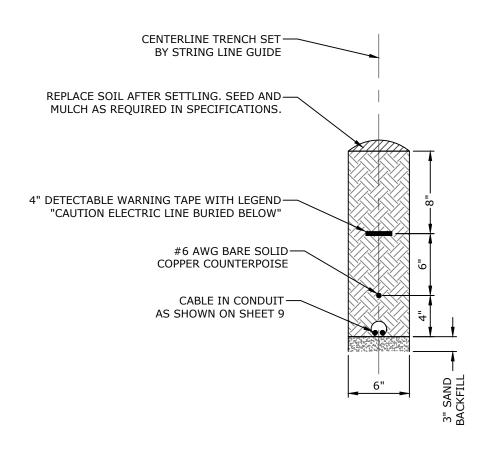
__INSTALL SPIRAL WRAP TAPES ONE-HALF LAPPED, ONE LAYER OF INSTALL AIRPORT LIGHTING HEAT SHRINK KITS TO SEAL— RUBBER OR SYNTHETIC RUBBER TAPE, AND ONE LAYER OF ONLY THE L-823 CONNECTOR/CABLE JOINTS, EXTENDING PLASTIC TAPE, EXTENDING AT LEAST 1-1/2" ON EACH SIDE OF AT LEAST 2" ON EACH SIDE OF JOINT AFTER SHRINKING. THE JOINT, SEE SPECIFICATIONS FOR INSTALLATION DETAILS. -INSTALL SPIRAL WRAP COLORED TAPE, 3" WRAP LENGTH, INSTALL L-823 CONNECTOR,— ONE-HALF LAPPED, WITHIN 6" OF ALL L-823 CONNECTORS RECEPTACLE, AND PLUG ENDS. AND 3' O.C. IN VAULTS, MANHOLES, AND HANDHOLES.

COLOR CODE CIRCUITS IN THE VAULT, IN EACH HANDHOLE AND MANHOLE, AND IN EACH BASE MOUNTED LIGHT.

2. COLOR CODE CIRCUITS AT EACH SPLICE LOCATION.

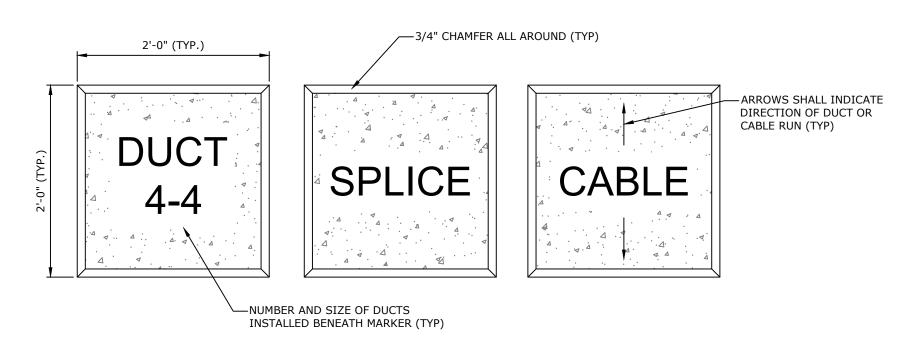
3. COORDINATE COLOR SELECTION WITH OWNER AND ENGINEER.

L-823 CONNECTOR INSTALLATION DETAIL



CONDUIT TRENCH DETAIL

N.T.S.



- 1. LETTERS SHALL BE 4" HIGH, 3" WIDE, STROKE 1/2" WIDE, IMPRESSED 1/4" DEEP, LETTERS SHALL BE STENCILED.
 2. MARKERS SHALL BE 4" THICK MINIMUM AND PROJECT 1" A.F.G. MAXIMUM.
- 3. MARKERS SHALL BE PAINTED AVIATION ORANGE.
- MARKERS SHALL BE PAINTED AVIATION GRANGE.
 STERILIZE SOIL 2' ALL AROUND.
 COST OF CONCRETE MARKERS IS INCIDENTAL TO THE ASSOCIATED ITEMS OF DUCT OR CABLE.
 CABLE AND SPLICE MARKERS SHALL IDENTIFY THE CIRCUITS WHICH THE CABLES BELONG TO.
 REFER TO PROJECT SPECIFICATIONS FOR PLACEMENT OF CONCRETE MARKERS.

 $\underset{\text{N.T.s.}}{\underline{\text{CONCRETE MARKER DETAILS}}}$



ORIGINAL SIGNATURE ON FILE

Call before you dig.

REVISIONS	DESCRIPTION	ADDENDUM NO. 1		
	DATE	5/15/2024		
	REV	$\sqrt{1}$		

MISCELLANEOUS DETAILS III

DESIGNED BY:	DRAWN BY:
JME	SJM
DATE:	REVISION:
MAY, 2024	
SCALE:	JOB NUMBER:
N.T.S.	24-5724
, and the second	· ·